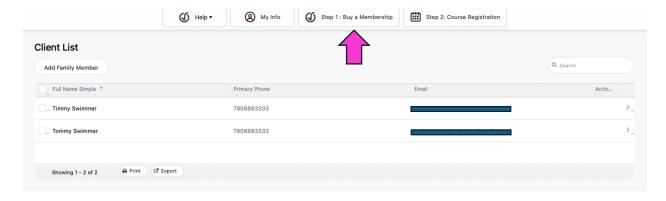


## **How to Buy A Membership (Lesson Gear)**

All participants must wear goggles and a swim cap to lessons. The membership or Lesson Gear is good way to order these items. Your Lesson Gear includes a swim cap, pair of goggles, and a swim shirt. This must be paid for separately of your course registration.

## Step 1

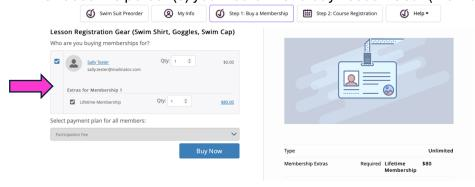
From your list of family members, click on the "Buy a Membership" button.



This will take you to a new screen where you can choose who you will purchase the Lesson Gear for.

## Step 2

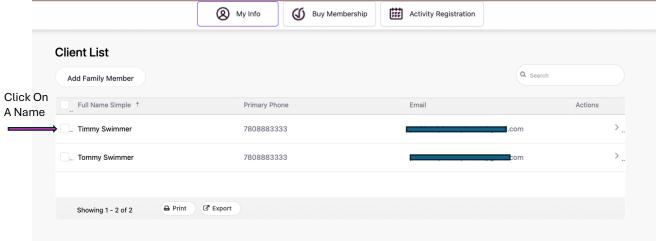
Choose the person(s) you would like to buy Lesson Gear (Membership) for.



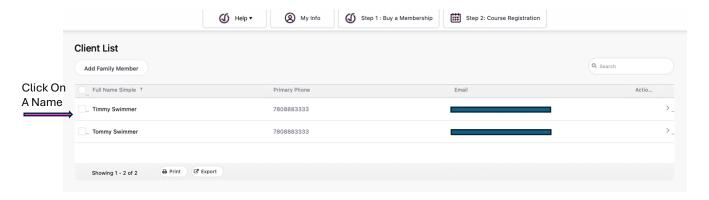


You can buy Lesson Gear for all participants at once or do them one at a time. Purchase is complete once your payment is made.

You can check to see if a family member has a membership by clicking on their names.



Once you have purchased Lesson Gear it will show up under the family member as membership. Check it by clicking on the name of the family member you want to check.



If you have a membership for this member of your family it will show a green box that says "ongoing". This means they have all the gear needed to participate.

